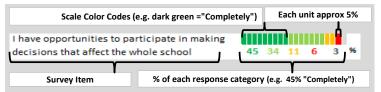
HOW TO READ THIS REPORT



MEASURE SCORES

Scores are calculated by aggregating the response items in that measure, giving more weight to those reponse items that are harder to agree with.

 Because schools are compared to other schools in the district, performance may be labeled "weak" despite having a majority of positive responses to individual items.

SCORE SCALE 80-100 VERY STRONG 60-79 STRONG 40-59 NEUTRAL 20-39 WEAK


0-19 VERY WEAK

RESPONSE RATE

My School's Response Rate 34%

- Results not reported for schools with a response rate less than 30%.
- Response rate estimated by dividing the school's April 2015 enrollment by total number of children parents report having at the school.

SURVEYED PARENT RACE



SCHOOL RECOMMENDATION

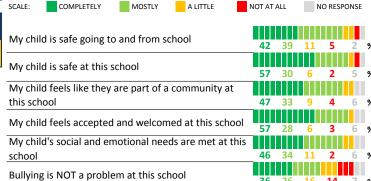
How likely are parents to recommend this school, on a scale of 1 to 10?

My School's Average Score

9.1

SCHOOL SAFETY

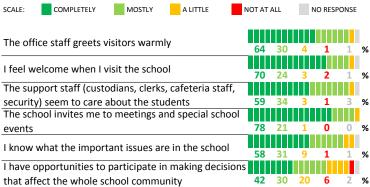
How much do you agree with the following statements about your child's school?



SCHOOL COMMUNITY

My School's Score	58	NEUTRAL
-------------------	----	---------

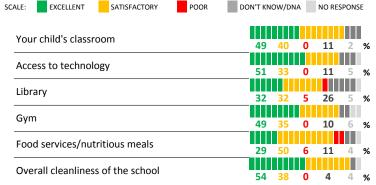
How much do you agree with the following statements about your child's $\$ school?



QUALITY OF FACILITIES

My School's Score	53 NEUTRAL
-------------------	------------

How would you rate the quality of the following facilities at your school?



PARENT-TEACHER PARTNERSHIP

My School's Score	26	WEAK

How much do you agree with the following statements about your child's							
teacher?							
SCALE: COMPLETELY MOSTLY A LITTLE	NOT AT	ALL	N	IO RESP	ONSE		
The teacher(s) respects me							
The teacher(s) respects me	75	23	0	1	1	%	
The teacher(s) does his or her best to help my child			Ш				
learn	67	29	2	1	1	%	
The teacher(s) always has my child's best interest in							
mind	64	31	2	2	1	%	
I am comfortable sharing my concerns with this							
teacher(s)	72	23	2	0	3	%	
Mu shild can learn a let from this teacher(s)							
My child can learn a lot from this teacher(s)		27	2	2	2	%	
My child will be more successful as an adult because							
of this teacher(s)	53	38	6	2	1	%	
The teacher(s) let me know what they are working							
on in class	46	30	16	5	2	%	
The teacher(s) contacts me personally to discuss my							
child (strengths, weaknesses)	42	31	14	9	3	%	
The teacher(s) provides suggestions for how to							
support my child in school	43	34	18	4	1	%	

ADDITIONAL ITEMS

How much do you agree with the following statements?

	SCALE:	COMPLETELY	MOSTLY	A LITTLE		NOT A	T ALL		NO RES	SPONS	Ε
•											
I'm happy with my child's summer learning											
•	opportur	nities.				38	34	11	10	6	%
	I feel like grading practices in this school are fair										
•						54	36	6	1	3	%
The children at this school respect the school staff				aff							
•	THE CHILD	ii cii at tiiis scii	iooi respect ti	ic scrioor ste	a11	43	46	3	3	4	%
	School ID -	400076	Netwo	rk - Charter							

